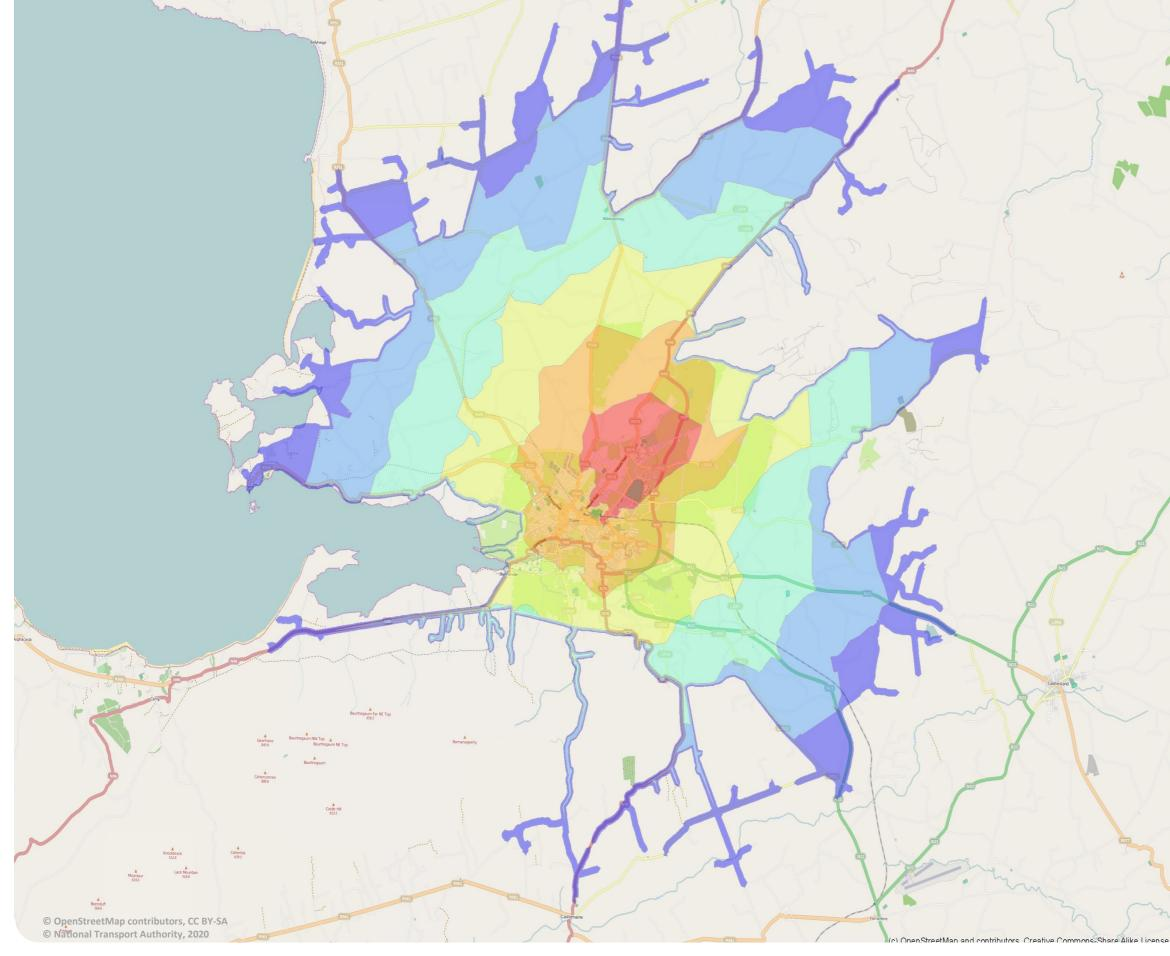
IT Tralee North campus Cycle Times



Maulin Mountain

For more information visit

www.smartertravelcampus.ie

INSTITUTE OF TECHNOLOGY

INSTITIÚID TEICNEOLAÍOCHTA TRÁ LÍ

Plan your Journey by Public Transport & Bike!


Door-to-door information for all journeys in Ireland, including journeys on foot and by all modes of public transport.

Cycle Planner provides information on the best cycling routes based on individual cycling ability.



TFI

APPROX. CYCLE TIME Minutes

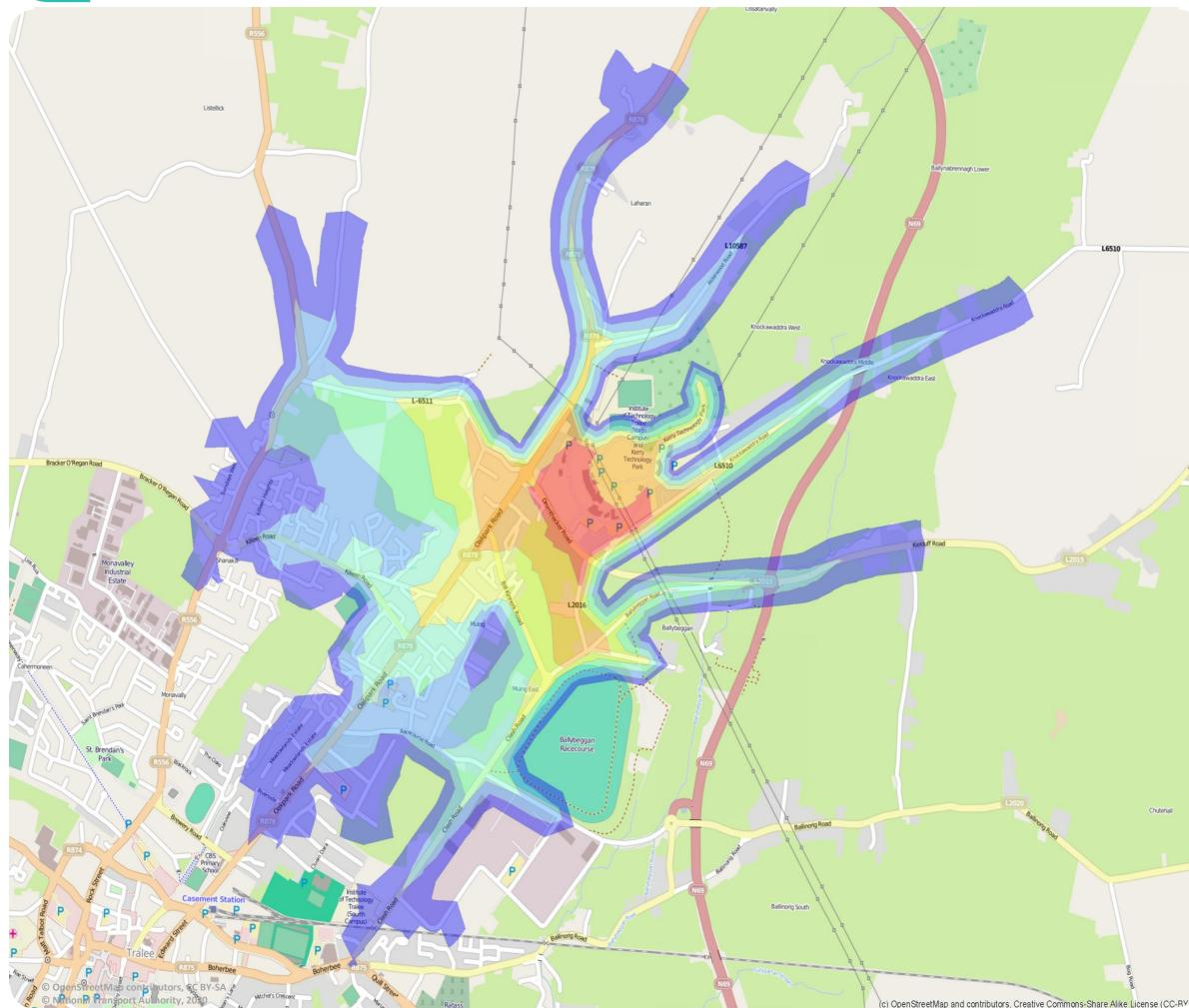




National Transport Authority

smarter**travel>>>**

IT Tralee North campus Walk Times



ż

For more information visit

www.smartertravelcampus.ie

INSTITUTE OF TECHNOLOGY

INSTITIÚID TEICNEOLAÍOCHTA TRÁ LÍ

Plan your Journey by **Public Transport & Bike!**

Door-to-door information for all journeys in Ireland, including journeys on foot and by all modes of public transport.

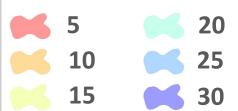
Cycle Planner provides information on TFI the best cycling routes based on individual cycling ability.





APPROX. WALK TIME

Minutes



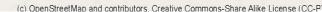


Údarás Náisiúnta Iompair National Transport Authority

smarter**travel>>>**



© OpenStreetMap contributors, CC BY-SA Q National Transport Authority, 202



For more information visit

www.smartertravelcampus.ie

INSTITUTE OF TECHNOLOGY

INSTITIÚID TEICNEOLAÍOCHTA TRÁ LÍ

Plan your Journey by **Public Transport & Bike!**

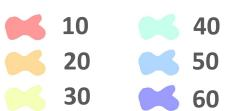
Door-to-door information for all journeys in Ireland, including journeys on foot and by all modes of public transport.

Cycle Planner provides information on TFI the best cycling routes based on individual cycling ability.



TFI

APPROX. CYCLE TIME Minutes



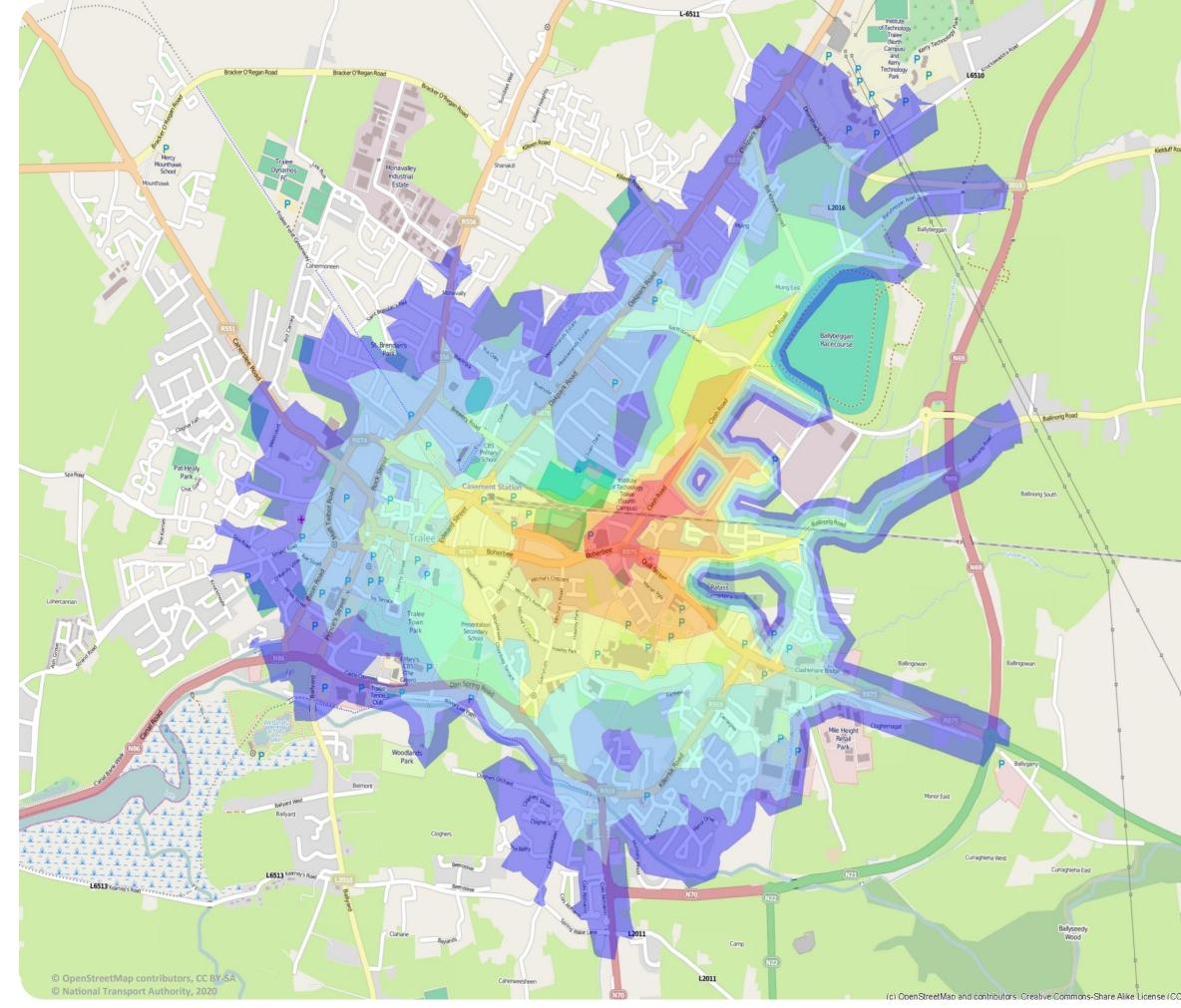


National Transport Authority

smarter**travel>>>**



IT Tralee South campus Walk Times



For more information visit

www.smartertravelcampus.ie

INSTITUTE OF TECHNOLOGY

INSTITIÚID TEICNEOLAÍOCHTA TRÁ LÍ

Plan your Journey by Public Transport & Bike!

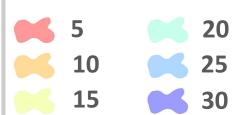
Door-to-door information for all journeys in Ireland, including journeys on foot and by all modes of public transport.

Cycle Planner provides information on the best cycling routes based on individual cycling ability.



TFI

APPROX. WALK TIME Minutes





smarter**travel>>>**